# http://pathorama.ch/

### Katharina Glatz

### Pathorama: supporting e-learning by virtual microscopy

### Institut für Pathologie Basel



Pathorama - Welcome - I	Mozilla Firefox		
le <u>E</u> dit ⊻iew Hi <u>s</u> tory	<u>B</u> ookmarks <u>T</u> o	ools <u>H</u> elp	
쳐 • 🧼 • 💽 😣	2 ht	tp://pathorama.ch/	- D Google
PATHORAMA	About	Is it for me ? Tell a fri	iend Contact
vSlides vCollections PathoPic HiPaKu ZyPaKu Autopsy Cases Quizzes Games vMic 20	to pa and and stude	athology. Pathoram'a provides self-instruction covering a wide cytology. Various courses, slide ents, surgical pathologists, and a your mouse over the list to g	e most extensive and freely accessible resources devoted you with high quality images and virtual slides for teaching e range of topics in all subspecialities of surgical pathology e seminars, quizzes, and learning games for both id cytopathologists are available. get detailed information about each tool!

### Featured Collection

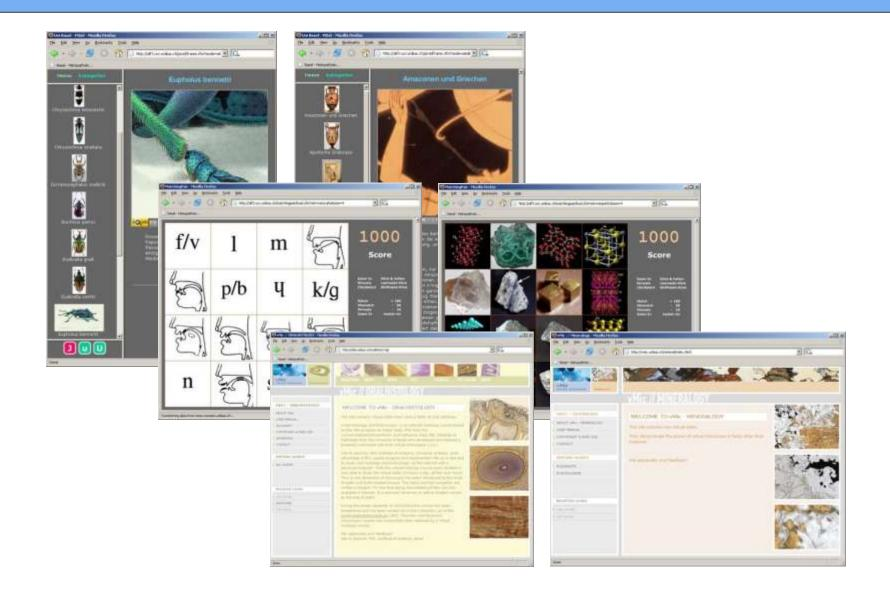
#### Renal Tumours in Children and Adults



🔆 Universität Basel 🗗, Institut für Pathologie, 2007

Done

### Not only for Pathologists



### **Open Educational Resources**

Human Pathology (2007) 38, 1585-1586



Human PATHOLOGY

www.elsevier.com/locate/humpath

Editorial

"The Knowledge Hub for Pathology"—the USCAP's "Pathology Commons"—wide open—fully stocked and free to all who wish to visit the Website!

Human Pathology (2007) 38, 1585-1586 Hardwick DF http://www.uscap.org

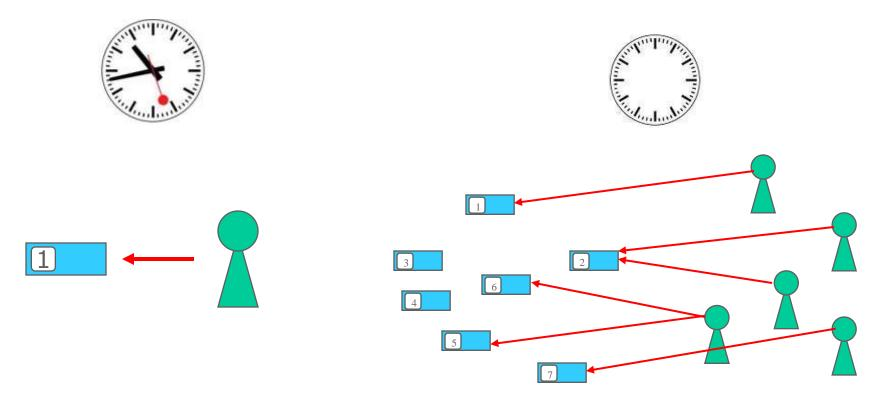
### **Open Educational Resources**

http://www.uscap.org

Virtual slides since 2007



### Advantages of Virtual Slides



### "traditional" 1:1

vSlides n:m

### Advantages of Virtual Slides

### Suitable for small biopsies and cytology



### Added Value

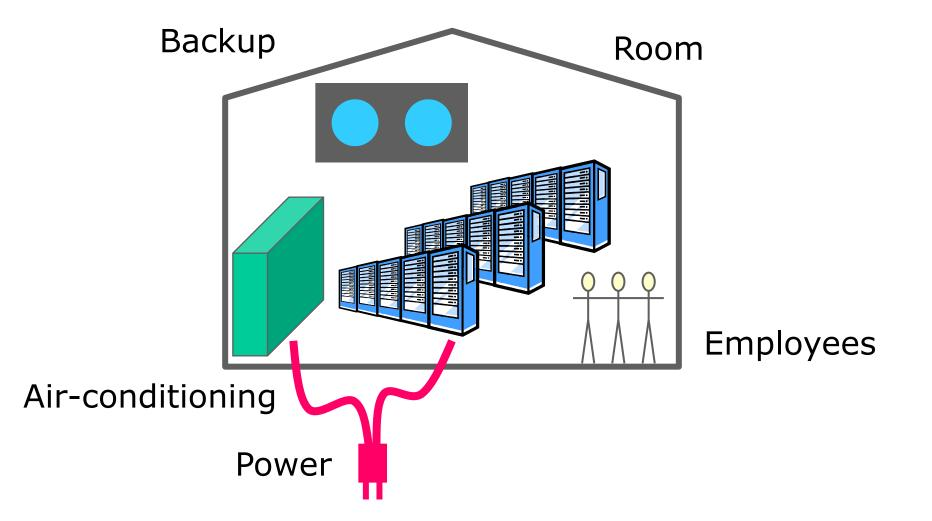


### Camtasia Studio™

### Sympodium<sup>™</sup>

# Olympus .Slide





### Prize

# 5 Tera 1000 Slides

# Funding

- System Development
  - Swiss Virtual Campus project "Pathopedia"
  - Matching Funds university of Basel
  - Grant Novartis (Slide Scanner)
  - Efficient content management system
- Running Costs
  - Raised member fee Swiss Society of Pathology
  - Non members pay for slide seminar to get credits

### Searchable Database

	- 🥰 🙁 🟠 🗅 http://nik	.unibas.ch/vsl	des/		O Go 👫	ATHORAMA		
SII	About Is i	t for me ?	Subscrib d 5 vSlides					
D	Diagnosis/Topography	Age	Gender	Stain	Туре	Preview	4	
<u>125</u>	Compound nevus in a specia Skin, Trunk	l site (nfrau 1	mbilical) of a	an infant Haematoxylin & Eosin (H&E)	4	493 493 493		
124	Highly atypical dermoepidern				2			
	Skin, Trunk	56	ď	Haematoxylin & Eosin (H&E)	4			
123	Dermal nevus associated wit	h desmopla	istic trichoer	oithelioma				
	Skin, Head	33	Ŷ	Haematoxylin & Eosin (H&E)	\$	AL AVI		
122	Superficial spreading melano	ma. Residu	al dysplastic	nevus. Clark level				
	Skin, Upper Extremity	58	o*	Haematoxylin & Eosin (H&E)	5			
L19	Nevus with focal epitheloid c	ell compone	int (clonal n	evus)		-		
	Skin, Lower Extremity	25	9	Haematoxylin & Eosin (H&E)	4	0.0		
Ĩ	20 123							

### Slide Collections e.g. Seminars

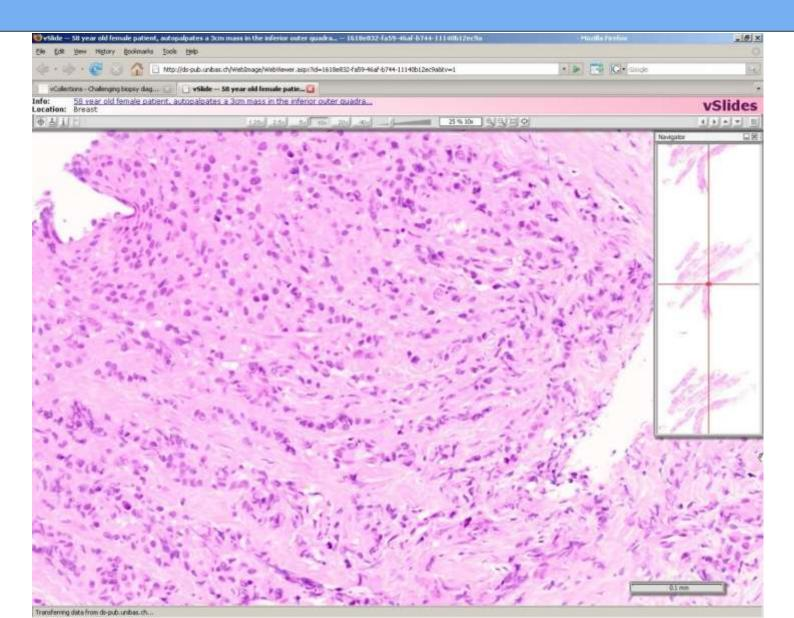
Eile Edit		ma.ch/vcollections/index.	html		Google		
Sea	ections About Subsc rch Form Collection Type All User Group All Organizer All TopoGroup All search text START Search			<mark>o://p</mark>	ath	ora	ama.ch/vCollections/
ID	illection 1 - 7 of 7 Title Dermatohistopathology Working Group	TopoGroup Skin	Organizer Swiss Society of Pathology	User Group Surgical Pathologists	Status S course	lides 15	
21	(June 7, 2008) Renal Tumours in Children and Adults (2008-04-26)	Kidney, Lower Urinary Tract	Swiss Society of Pathology	Surgical Pathologists	public	11	
20	Pitfalls of Surgical Pathology (May 26, 2008)		Institute for Pathology University of Basel	Surgical Pathologists	course	50	
19	Challenging biopsy diagnoses in breast pathology (January 19, 2008 )	Genital System, Breast	International Academy of Pathology Swiss Division	Surgical Pathologists	public	12	
18	Dermatohistopathology Working Group (December 1st, 2007)	Skin	Swiss Society of Pathology	Surgical Pathologists	public	14	
15	Cardiovascular, pulmonal and cerebral pathology (November 11, 2007)		Swiss Society of Pathology	Surgical Pathologists	public	13	
11	Non Neoplastic Lesions of Bones and Joints (February 10, 2007)	Bone, Cartilage	International Academy of Pathology Swiss Division	Surgical Pathologists	public	11	
Done							ບ 

# **Content Management**

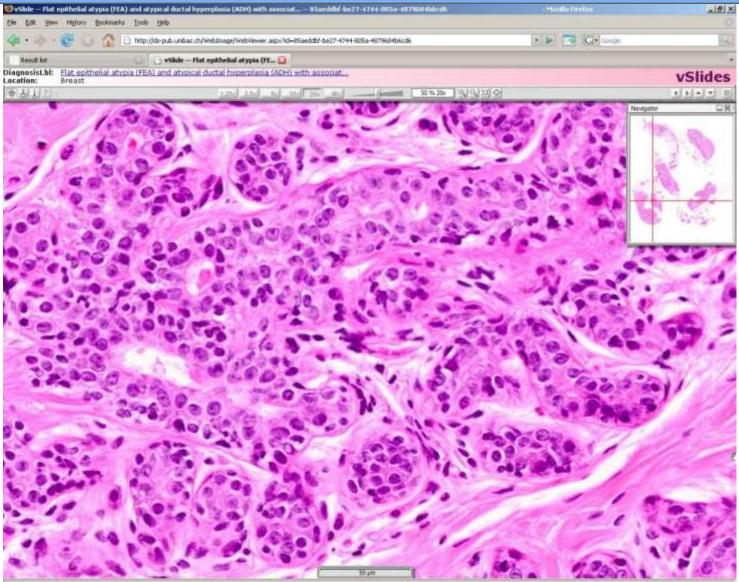
-	Microsoft Wood w Insert Fights Igols Type spectracity Help Type spectracity for help
	w · Instance · ID · I · · · · · · · · · · · · · · ·
l	1 算 目 Treer worker ( ) 算 当 当 书 4 [ ] A H 马 马 白 南 西 即
2	na 🗧 na handara an
	Slide Information – Form
	All fields must be filled out in English according to the instructions that preceed each form
	field. For each field you can get a short info by pressing F1.
	Save the (completely filled out) form by giving it a new name (containing the sample number)
	and send it via e-mail to the organizer of the seminar.
	All fields designated with a S are mandatory!
	We will not process incomplete or ambiguous forms?
	Formfields
	rommends.
	Case Number
	This field will be filled in by the organizer. All other fields are completed by the instructor of this slide.
	Sample Number The Sample Number serves to identify the class slide. It's the number that is written on the slide.
	This value is for internal use only and will not be published in the web (eg 82007.1234).
	6
	Diagnosis
	Diagnoses that can be made by viewing this slide.
	5
	Synonyms
	Alternative designations for the diagnosis.
	CourseInfo
	Clinical findings which are given to the participants prior to the deadline for submission of diagnoses, Specify the anatomic location of the course side. Make sure not to reveal the diagnosis.
	5
	The second se
	SNOMED
	_
	ICD-0

< D - C × 4	oknarka Took Help	
	save vStide and exit save vStide and continue reset	_
workflow state	C working C pending @ published	
Visibility	C Hidden C course @ public	
Slide ID	810	
import data from Slide		nport
URL	http://ds-pub.unibas.ch/Web/mage/Web/Viewer.aspx?id=17/5ad81-ba2b-42b3-8721-c0874862cd6	
Preview-URL	http://ds-pub.urebas.ch/WebImage/GetThumbnail.aspx?id=/75ad81-ba2b-42b3-8721-c0874962c	
SideType	Histology 🔹	
er an		
Sample No.	HiPaKu 94 B02 17491 II	
Olagnosis	Benign gastrointestinal stromal tumor of the stomach (GIST), spindle cell type	
Synonyms	low risk gastrointestinal <u>stromal</u> tumor gastrointestinal <u>stroma</u> tumor gastrointestinal <u>stromal</u> tumour gist spindle cell type	
ICD10-Code		
	83364	
C00		
SNOMED	Bengn Tumor	
SNOMED DiagnosticGrp	Bengn Tumor 📩 Esophagus, Stomac	
SNOMED DiagnosticGrp TopoGroup		
SNDMED DiagnosticGrp TopoGroup Topography	Esophagus, Stomac	
ICDD SNOMED DiagnosticGrp TopoGroup Topography Stain Stain	Esophagus, Stomac 🛃	

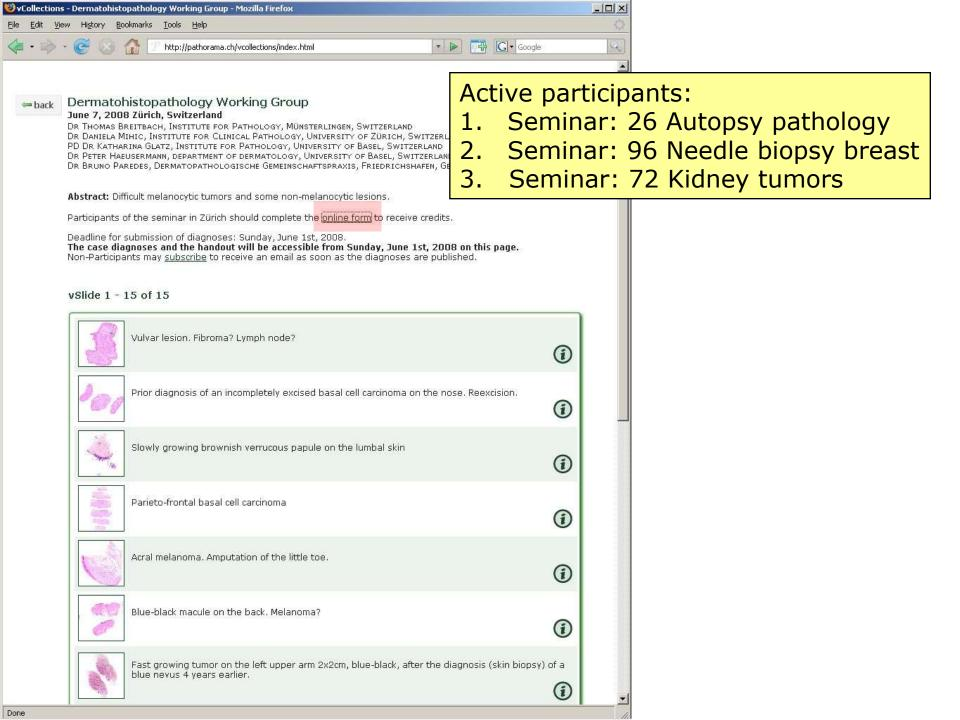
### Poor Slide Quality?



### Another Slide from the same Course



Transferring data from ds-pub-unibas.ch....




## Virtual Slides in Education



### Virtual Slides in Education



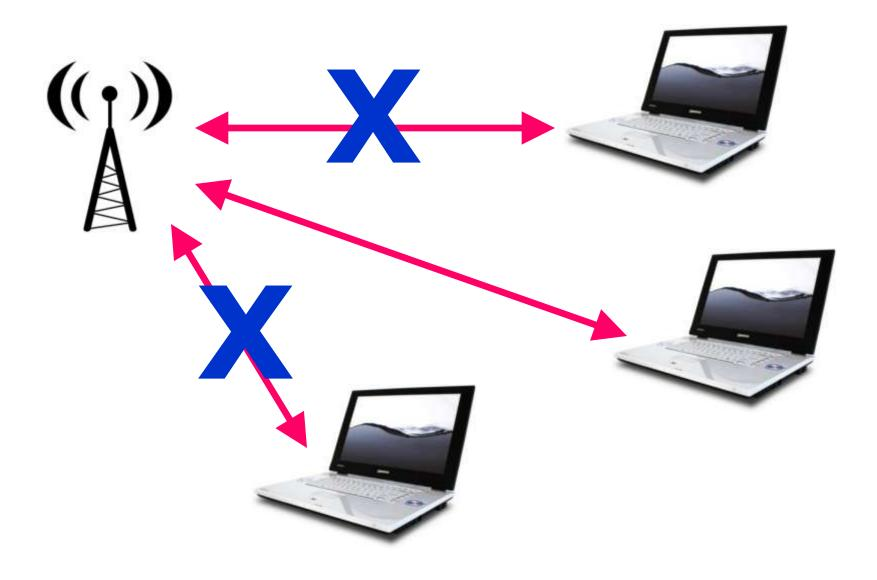
# Virtual Slides in Education



### Wireless LAN




### Wireless LAN



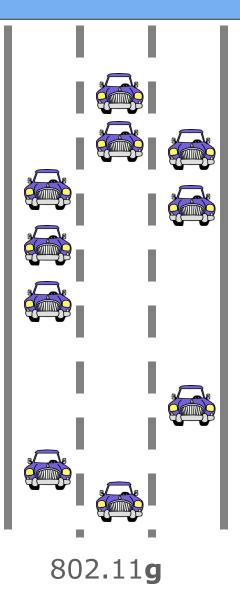
## Information Highway (Single-Lane)

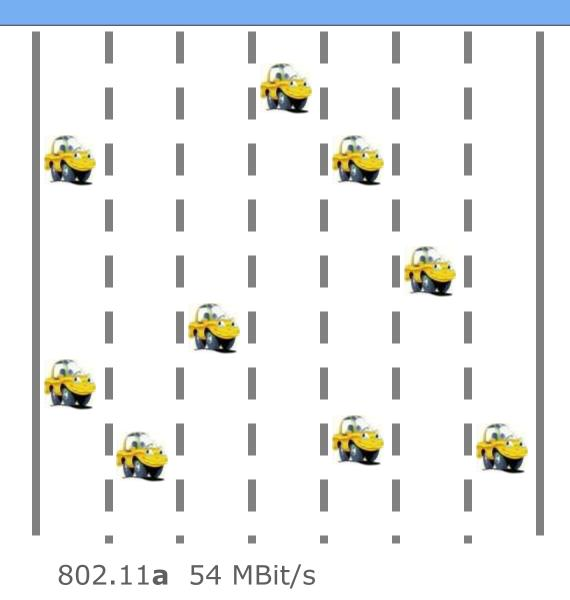






### 10-Lanes





### Conclusions

- Users prefer open educational resources
- Students adopted new technology quickly but pathologists are catching up
- Steep increase of online educational materials
- Fast switch from conventional to virtual microscopy in education